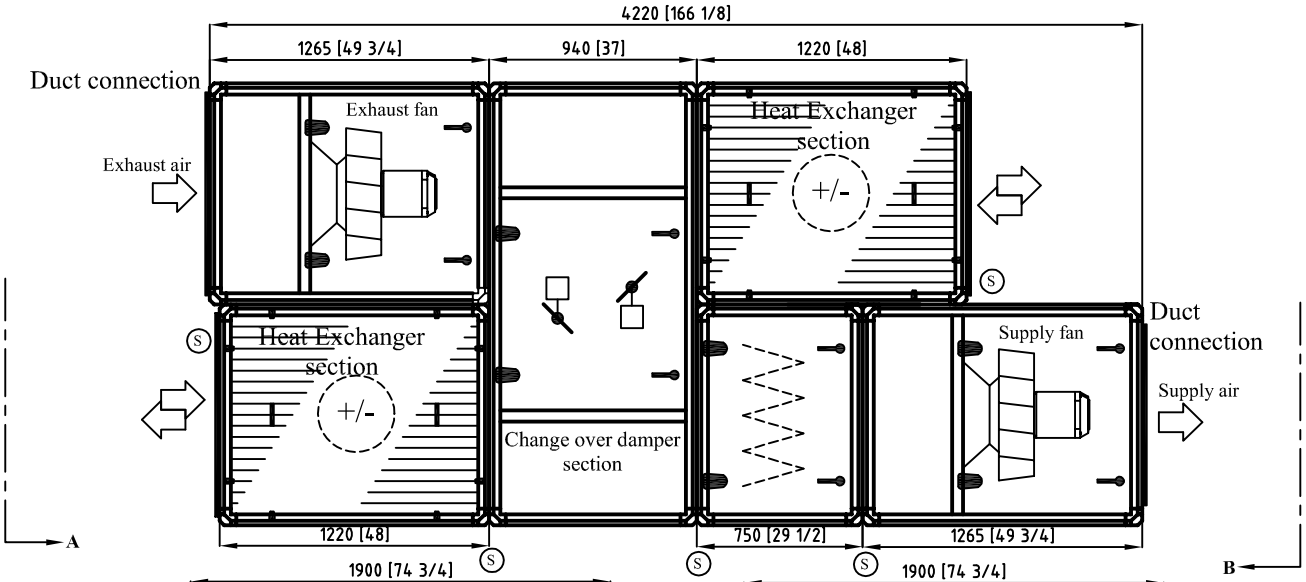

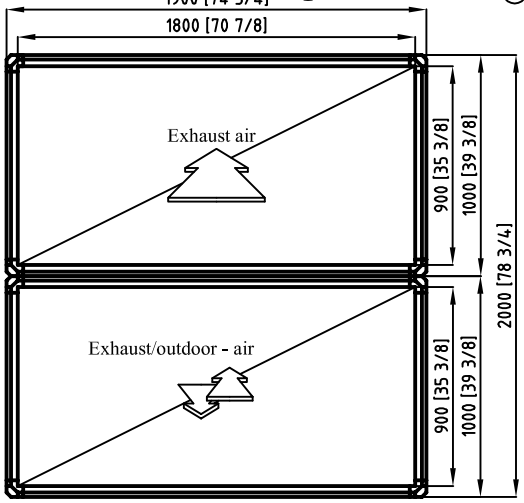

Section A

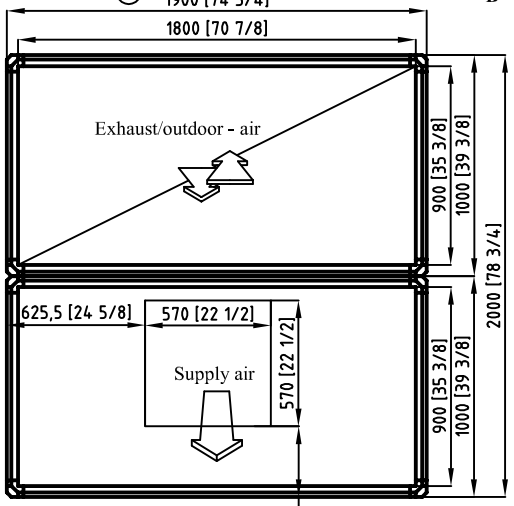

Section B

S SPLIT FOR SHIPMENT

1. SERVICE ACCESS PANELS MUST NOT BE OBSTRUCTED
   RECOMMENDED CLEARANCE = SECTION SIZE.
2. DIMENSIONS ARE SUBJECT TO MANUFACTURING TOLERANCES.
   FOR REFERENCE USE ONLY, SUBJECT TO CHANGE WITHOUT NOTICE

THIS DRAWING IS THE PROPERTY OF TEMPEFF NORTH AMERICA.
UNAUTHORIZED USE OR DUPLICATION IS PROHIBITED.
USE OTHER THAN INTENDED USE IS PROHIBITED

Filter:
1- 16 x 20 x 2
1- 20 x 20 x 2
2- 16 x 25 x 2
2- 20 x 25 x 2

AL-Cellstack:
2 x 9- 995mm x 200mm x 400mm
2 x 9- 995mm x 200mm x 250mm
2 x 9- 995mm x 200mm x 200mm

Actual components detailed in attached specification

Notes: .....

Exhaust filters and cooling/heating coils are available as extras. Extra coils will be placed in a separate unit after the main unit. The unit's dimensions are based on the size of the chosen coil and appropriate inspection plenum.

Drawing subject to change without notice

Tempeff North America Ltd.
1369 Erin Street, Winnipeg, MB
Tel:(204) 783-1902, Fax:(204) 633-0496

Drawn by:	Checked by:	Rev.	Under rubrik:	Date:	Scale:
RE	---	A	Sammanställning	2003-01-08	1:30

TEMPEFF NORTH AMERICA

RG 11000 Type 1 - with Blowers

1110 001-1

Supersedes: ---